

В	RELOCATED MOUNT PIPE POSITIONS	4488	JET	5/24/2021		
Α	CHANGED X-253002 TO X-TBW	4488	CEK	9/20/2018		
REV	DESCRIPTION OF REVISIONS	CPD	BY	DATE		
REVISION HISTORY						

TOLERANCE NOTES

TOLERANCES ON DIMENSIONS, UNLESS OTHERWISE NOTED ARE: SAWED, SHEARED AND GAS CUT EDGES (\pm 0.030") DRILLED AND GAS CUT HOLES (± 0.030") - NO CONING OF HOLES LASER CUT EDGES AND HOLES (± 0.010") - NO CONING OF HOLES

BENDS ARE ± 1/2 DEGREE

ALL OTHER MACHINING (± 0.030") ALL OTHER ASSEMBLY (± 0.060")

PROPRIETARY NOTE:
THE DATA AND TOURISHOUSE CONTAINED IN THIS DRAWING ARE PROPRIETARY INFORMATION OF VALMONT
INDUSTRIES AND CONSIDERED A TRADE SECRET. ANY USE OR DISCLOSURE WITHOUT THE CONSENT OF
VALMONT HOUSETRIES IS STRICTLY PROHISITED.

DESCRIPTION

CPD NO

4488

CLASS SUB 81 02

12' 6" LOW PROFILE PLATFORM WITH TWELVE 2-7/8" ANTENNA MOUTING PIPES, AND SUPPORT RAIL



Engineering Support Team: 1-888-753-7446

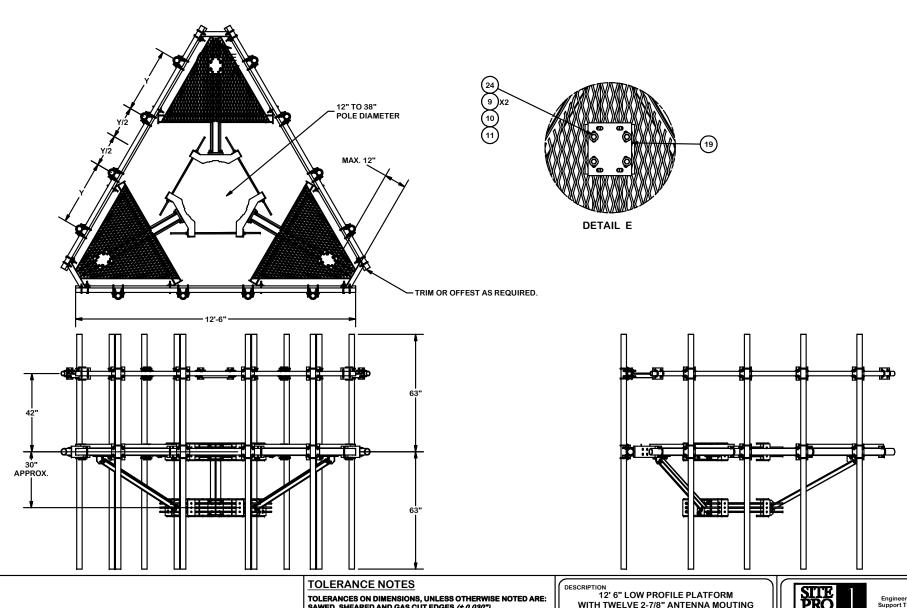
A valmont Town

Y	Dallas, TX	
P-40126-HK		
		ľ

New York, NY Atlanta, GA

Los Angeles, CA Plymouth, IN

	DRAWN BY CEK 1/5/2017	ENG. APPROVAL	RMQP-40126-HK	7
	DRAWING USAGE CUSTOMER	CHECKED BY BMC 1/4/2017	DWG. NO. RMQP-40126-HK)F 3
-				_



В	RELOCATED MOUNT PIPE POSITIONS	4488	JET	5/24/2021				
Α	CHANGED X-253002 TO X-TBW	4488	CEK	9/20/2018				
REV	DESCRIPTION OF REVISIONS	CPD	BY	DATE				
REVISION HISTORY								

TOLERANCES ON DIMENSIONS, UNLESS OTHERWISE NOTED ARE: SAWED, SHEARED AND GAS CUT EDGES (± 0.030") - NO CONING OF HOLES (± 0.000") - NO CONING OF HOLES LASER CUT EDGES AND HOLES (± 0.000") - NO CONING OF HOLES BENDS ARE ± 112 DEGREE

ALL OTHER MACHINING (± 0.030") ALL OTHER ASSEMBLY (± 0.060")

PROPRIETARY NOTE:
THE DATA AND TECHNIQUES CONTAINED IN THIS DRAWING ARE PROPRIETARY INFORMATION OF VALIDORY
INDUSTRIES AND CONSIDERED A TRADE SECRET. ANY USE OR DISCLOSURE WITHOUT THE CONSENT OF
VALIDORY TRUNCHISES IS STRICTLY PROPRIETED.

WITH TWELVE 2-7/8" ANTENNA MOUTING PIPES, AND SUPPORT RAIL

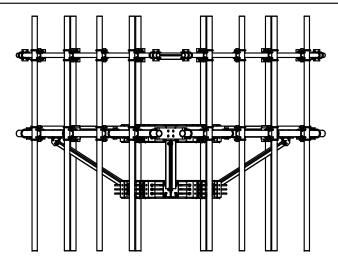


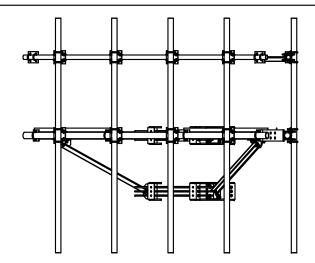
Engineering Support Team: 1-888-753-7446

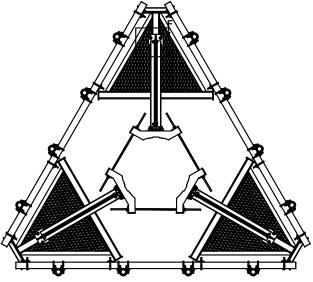
A valmont **COMM**

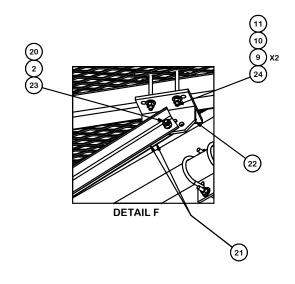
Locations: New York, NY Atlanta, GA Los Angeles, CA Plymouth, IN Salem, OR Dallas, TX

CPD N	0.	DRAWN BY		ENG. APPRO	VAL	PART NO.		2
44	88	CEK 1/5	5/2017				RMQP-40126-HK	_ o₃
CLASS	SUB	DRAWING USAGE	E	CHECKED B	Y	DWG. NO.		∣ት የ
81	02	CUSTON	/IER	BMC	1/4/2017		RMQP-40126-HK	ω
	44 CLASS		4488 CEK 1/2 CLASS SUB DRAWING USAGE	4488 CEK 1/5/2017 CLASS SUB DRAWING USAGE	4488 CEK 1/5/2017 CLASS SUB DRAWING USAGE CHECKED BY	4488 CEK 1/5/2017 CLASS SUB DRAWING USAGE CHECKED BY	4488 CEK 1/5/2017 CLASS SUB DRAWING USAGE CHECKED BY DWG. NO.	4488 CEK 1/5/2017 RMQP-40126-HK CLASS SUB DRAWING USAGE CHECKED BY DWG. NO.









В	RELOCATED MOUNT PIPE POSITIONS	4488	JET	5/24/2021				
Α	CHANGED X-253002 TO X-TBW	4488	CEK	9/20/2018				
REV	DESCRIPTION OF REVISIONS	CPD	BY	DATE				
	REVISION HISTORY							

TOLERANCE NOTES

TOLERANCES ON DIMENSIONS, UNLESS OTHERWISE NOTED ARE: SAWED, SHEARED AND GAS CUT EDGES (± 0.030") - NO CONING OF HOLES (± 0.000") - NO CONING OF HOLES LASER CUT EDGES AND HOLES (± 0.000") - NO CONING OF HOLES BENDS ARE ± 112 DEGREE

ALL OTHER MACHINING (± 0.030") ALL OTHER ASSEMBLY (± 0.060")

PROPRIETARY NOTE:
THE DATA AND TECHNIQUES CONTAINED IN THIS DRAWING ARE PROPRIETARY INFORMATION OF VALMONT
INDUSTRIES AND CONSIDERED A TRADE SECRET. ANY USE OR DISCLOSURE WITHOUT THE CONSENT OF
VALMONT INDUSTRIES IS STRICTLY PROMISITED.

DESCRIPTION

12' 6" LOW PROFILE PLATFORM WITH TWELVE 2-7/8" ANTENNA MOUTING PIPES, AND SUPPORT RAIL

A valmont **COMM**

Locations: New York, NY Atlanta, GA Los Angeles, CA Plymouth, IN Engineering Support Team: 1-888-753-7446 Salem, OR Dallas, TX

-					
CPD NO. D		DRAWN BY	ENG. APPROVAL	PART NO.	3
44	88	CEK 1/5/2017		RMOP_40126_HK	o Þ
CLASS	SUB	DRAWING USAGE	CHECKED BY	DWG. NO.	THI E
81	02	CUSTOMER	BMC 1/4/2017	RMQP-40126-HK	3